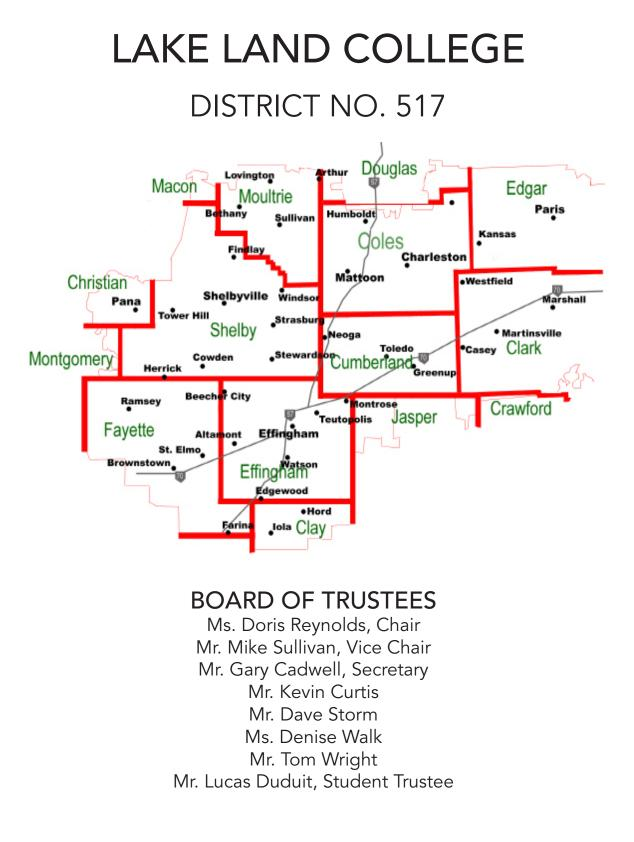
FISCAL YEAR 2021 BUDGET



LAKE LAND COLLEGE



COLLEGE PRESIDENT

Dr. Jonathan Bullock, President

LAKE LAND COLLEGE

Fiscal Year 2021 Budget Table of Contents

Page

President's Letter	. 4-5
Financial Structure	6
Budgeted Expenditures by Fund	7
Budgeted Operating Revenue	8
Summary of FY 2021 Estimated Revenues	9
Operating Budgeted Expenditures by Program	10
Operating Budgeted Expenditures by Object	11
Education Fund Expenditures by Program	
Operations and Maintenance Fund Expenditures by Program	
Previous Years Comparative Data	14
Two Year Comparative Data YTD	15
Operations and Maintenance Fund (Restricted) Budget	
Bond and Interest Fund Budget	
Restricted Purposes Fund Budgeted Revenues	
Restricted Purposes Fund Budgeted Expenditures	
Liability, Protection & Settlement Fund Budget	
Audit Fund Budget	
Auxiliary Enterprises Fund Revenues	
Auxiliary Enterprises Fund Expenditures	
Budget Summary	
Certification of Anticipated Revenues	
Legal Notice of Public Hearing on Budget	
Resolution for Adoption of 2020-2021 Budget	
Total Equalized Assessed Valuation Table	

LAKE LAND COLLEGE

To: Lake Land College Board of Trustees

From: Dr. Josh Bullock, President

Subject: Proposed 2021 Fiscal Year Operating Budget

Date: June 22, 2020

Presented in the following pages is the proposed FY 2021 budget for Lake Land College.

The total FY 2021 budget for all funds (including operating and restricted purpose funds) is \$95,530,805, a decrease of \$13.5 million from the FY 2020 budget of \$108,998,333. The FY 2021 Operations and Maintenance Fund (Fund 3) saw a decrease of \$8.27 million related to funding of numerous campus projects, while the Educational Fund (Fund 1) saw a decrease of \$5.68 million due to expenditure reductions and completion of the technology refresh and loan receipt and repayment.

The FY 2021 operating budget (Fund 1 and Fund 2) is presented as a balanced budget with estimated income of \$53,062,076, and corresponding expenditures of \$53,062,076. This represents an expenditure decrease of \$5.81 million from FY 2020.

With many unknowns surrounding the impact of the COVID-19 pandemic, the FY 2021 budget conservatively anticipates a significant reduction in tuition and fee revenue compared with FY 2020. Revenue and expenditure highlights for the operating budget follow.

Revenue Increases:

- Anticipated \$189,915 increase in credit hour reimbursement and \$587,269 increase in equalization grants.
- Increases in other revenue will add \$140,296.
- A State University Retirement System (SURS) pass through amount increase of \$577,200.

Revenue Decreases:

- An anticipated decline in enrollments, coupled with a \$5 per credit hour increase, will create an estimated overall tuition and fee revenue reduction of \$1,858,516.
- Adjustment to local government sources results in decreased property tax revenue of \$443,286.

Expenditure Increases:

- Compensation adjustments for contractual and non-contractual staff will increase expenditures by \$299,791.
- A State University Retirement System (SURS) pass through amount increase of \$577,200.

Expenditure Decreases:

- Savings from reductions to general materials and supplies totals \$1,028,586.
- Travel and meeting expense savings account for \$106,897.
- Decreases in other expenditures and the strategic initiatives fund will together save \$401,062.
- Completion of the tech refresh and associated loan payoff eliminates \$5 million in expenditures.
- Fixed charges savings account for \$61,813.
- A decrease in scholarships, grants and waivers will save \$101,500.

The FY 2021 budget is presented after careful and thorough planning to ensure it maintains the College's solid financial foundation and the quality educational experience our students have grown to expect, while also proactively addressing the uncertain future created by the current pandemic.

FINANCIAL STRUCTURE

Revenues and Expenditures of Lake Land College are divided into various funds to accomplish the overall mission and objectives of the College. Those funds are defined as follows:

EDUCATION FUND

The Education Fund is used to account for the revenues and expenditures of the academic and service programs of the college. It includes the cost of instructional, administrative, and professional salaries; supplies and equipment; library books and materials; maintenance of instructional and administrative equipment; and other costs pertaining to the educational programs of the college.

OPERATIONS AND MAINTENANCE FUND

The Operations and Maintenance Fund is used to account for expenditures for the improvement, maintenance, repair, or benefit of buildings and property, including the cost of interior decorating and the installation, improvement, repair, replacement and maintenance of building fixtures, rental of buildings and property for community college purposes, payment of all premiums for insurance upon buildings and building fixtures, salaries of janitors, technicians, or other custodial employees; all costs of fuel, lights, gas, water, telephone service and custodial supplies and equipment; and the cost of professional surveys of the condition of College buildings.

OPERATIONS AND MAINTENANCE FUND (RESTRICTED)

The Operations and Maintenance Fund (Restricted) is used to account for monies restricted for building purposes and site acquisition.

BOND AND INTEREST FUND

The Bond and Interest Fund is used to account for payment of principal, interest, and related changes on any outstanding bonds.



AUXILIARY ENTERPRISES FUND

The Auxiliary Enterprises Fund accounts for College services and activities which are self-supporting and are not absolutely essential to the mission of the College. Examples of these activities are: Food Service, Bookstore, Athletics and Student Organizations.

RESTRICTED PURPOSES FUND

The Restricted Purposes Fund is for the purpose of accounting for monies that have external restrictions regarding their use.



WORKING CASH FUND

The Working Cash Fund is used to account for the proceeds of Working Cash Bonds. By making temporary transfers, the Working Cash Fund is used as a source of working capital. Such temporary transfers assist operating funds in meeting the demands for ordinary and necessary expenditures of temporary low cash balances.

TRUST AND AGENCY FUND

The Trust and Agency Fund is used to receive and hold funds when the College serves as custodian or fiscal agent for another body. The College has an agency rather than a beneficial interest in these monies. There is no budget for this fund.

AUDIT FUND

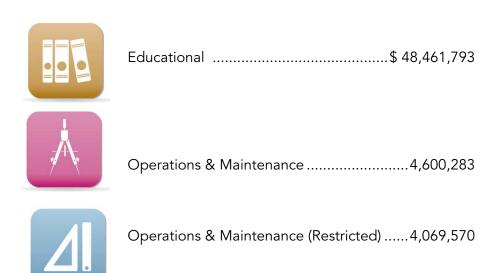
The Audit Fund is established for recording the payment of auditing expenses and the audit tax levy.



LIABILITY, PROTECTION, AND SETTLEMENT **FUND**

The Liability, Protection, and Settlement Fund is used to record levies and expenditures for tort liability, medicare insurance, FICA taxes, unemployment insurance, and workers compensation.

BUDGETED EXPENDITURES BY FUND





Bond and	Interest			6,759,250
----------	----------	--	--	-----------



Auxiliary Enterprises	
-----------------------	--



Restricted Purposes......26,620,148



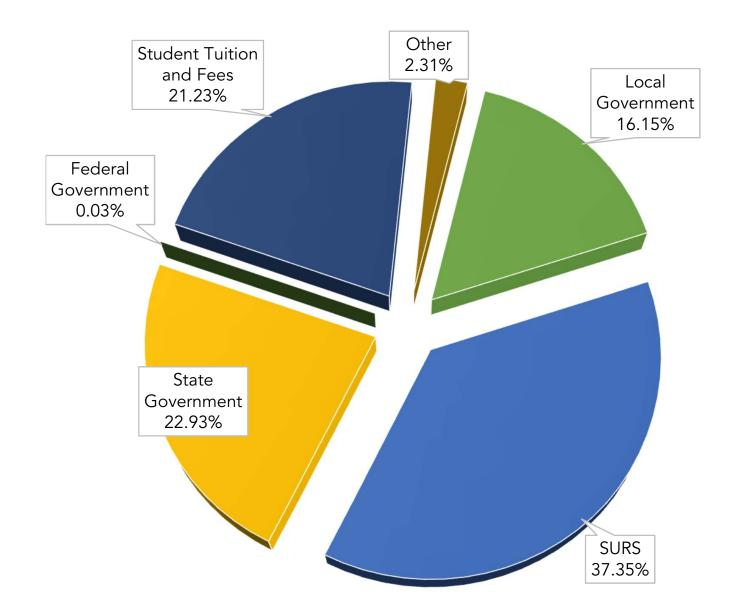
Audit	5,533



Liability, Protection, & Settlement......1,831,362

TOTAL.....\$95,530,805

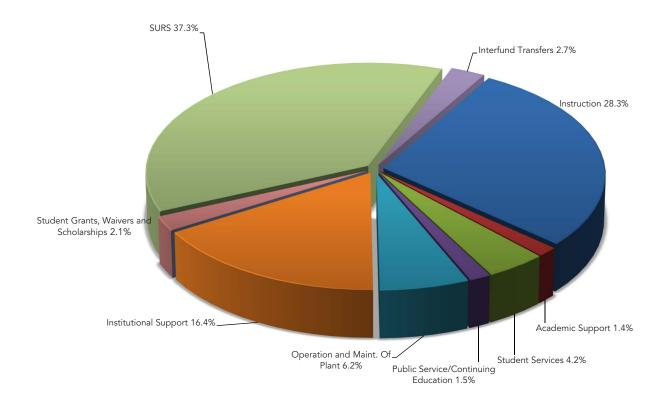
BUDGETED OPERATING REVENUE



Summary of Fiscal Year 2021 Estimated Revenues

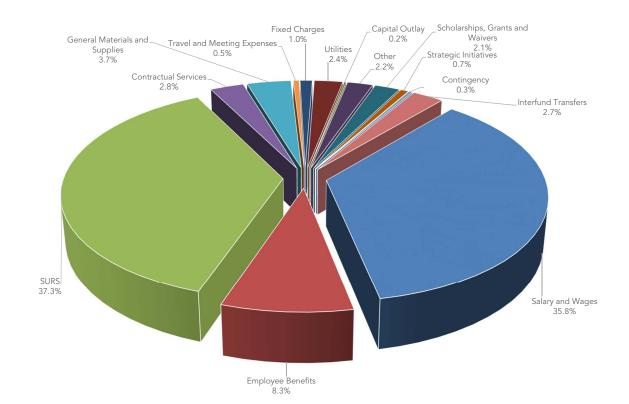
	Estimat	ed Revenues	5					
Lake Land College District No. 517			Yea	ar Ended June 3	30, 2021			
		Education Fund				perating & laintenance Fund		Total Operating Funds
OPERATING REVENUES BY SOURCE								
Local Government								
Local Taxes Corp Pers Prop Repl Taxes	\$	7,522,817 361,167	\$	686,104	\$	8,208,921 361,167		
TOTAL LOCAL GOVERNMENT	\$	7,883,984	\$	686,104	\$	8,570,088		
State Government State University Retirement System	\$	18,480,411	\$	1,336,789	\$	19,817,200		
ICCB Credit Hour Grants		4,511,765				4,511,765		
ICCB Equalization Grants		3,250,943		3,250,942		6,501,885		
ICCB Career and Technical Hours		573,056				573,056		
Department of Juvenile Justice		222,000				222,000		
Department of Corrections		255,500				255,500		
Heart Saver CPR		104,000				104,000		
TOTAL STATE GOVERNMENT	\$	27,397,675	\$	4,587,731	\$	31,985,406		
Federal Government								
Grant Admin Fee	\$	14,296			\$	14,296		
TOTAL FEDERAL GOVERNMENT	\$	14,296			\$	14,296		
Student Tuition and Fees Tuition	\$	7,343,725			¢	7 242 725		
Fees	Ф	2,978,135			\$	7,343,725 2,978,135		
Other Student Assessments		944,462				944,462		
Other Student Assessments		744,402				744,402		
TOTAL TUITION AND FEES		11,266,322				11,266,322		
Other Sources								
Sales and Service Fees	\$	739,549			\$	739,549		
Facilities Revenue		,	\$	340,415		340,415		
Investment Revenue		146,000				146,000		
	<u>_</u>			240 445	*	1 005 07 4		
TOTAL OTHER SOURCES	\$	885,549	\$	340,415	\$	1,225,964		
TOTAL 2021 BUDGETED REVENUE	\$	47,447,826	\$	5,614,250	\$	53,062,076		

SUMMARY OF FISCAL YEAR 2021 OPERATING BUDGETED EXPENDITURES BY PROGRAM



BY PROGRAM	 Education Fund	perating & laintenance Fund	 Totals	%
Instruction	\$ 14,996,620		\$ 14,996,620	28.3%
Academic Support	739,232		739,232	1.4%
Student Services	2,214,852		2,214,852	4.2%
Public Service/Continuing Education	788,344		788,344	1.5%
Operation and Maint. Of Plant		3,263,494	3,263,494	6.2%
Institutional Support Scholarships, Student Grants	8,700,639		8,700,639	16.4%
and Waivers	1,133,566		1,133,566	2.1%
SURS	 18,480,411	 1,336,789	 19,817,200	37%
INTERFUND TRANSFERS	\$ 1,408,129	\$ -	\$ 1,408,129	2.7%
TOTAL 2021 BUDGETED EXPENDITURES	\$ 48,461,793	\$ 4,600,283	\$ 53,062,076	100%

SUMMARY OF FISCAL YEAR 2020 OPERATING BUDGETED EXPENDITURES BY OBJECT



BY OBJECT	Education Fund	Operating & Maintenance Fund	Total Operating Funds	%
Salary and Wages	\$ 17,999,058	\$ 981,641	\$ 18,980,699	35.8%
Employee Benefits	4,060,529	333,390	4,393,919	8.3%
SURS	18,480,411	1,336,789	19,817,200	37.3%
Contractual Services	1,250,761	256,570	1,507,331	2.8%
General Materials and Supplies	1,769,366	207,900	1,977,266	3.7%
Travel and Meeting Expenses	261,133	1,250	262,383	0.5%
Fixed Charges	422,790	124,160	546,950	1.0%
Utilities		1,278,583	1,278,583	2.4%
Capital Outlay	73,261	15,000	88,261	0.2%
Other	1,146,533	-	1,146,533	2.2%
Scholarships, Grants and Waivers	1,133,566	-	1,133,566	2.1%
Strategic Initiatives	360,000	-	360,000	0.7%
Provision for Contingency	96,256	65,000	161,256	0.3%
INTERFUND TRANSFERS	\$ 1,408,129	\$ -	\$ 1,408,129	2.7%
TOTAL 2021 BUDGETED EXPENDITURES	\$ 48,461,793	\$ 4,600,283	\$ 53,062,076	100%

Fiscal Year 2021 Budgeted Expenditures

EDUCATION FUND	Appropriations	Totals		
INSTRUCTIONAL Salary and Wages Employee Benefits SURS Contractual Services General Materials and Supplies Travel and Meeting Expenses Fixed Charges Capital Outlay	\$ 11,688,485 2,199,206 12,100,213 402,535 514,753 106,122 48,875 36,644	\$ 27,096,833		
ACADEMIC SUPPORT Salary and Wages Employee Benefits SURS Contractual Services General Materials and Supplies Travel and Meeting Expenses Fixed Charges Capital Outlay	\$ 435,063 85,203 374,135 1,500 203,866 8,800 4,800			
Other STUDENT SERVICES Salary and Wages Employee Benefits SURS Contractual Services General Materials and Supplies Travel and Meeting Expenses Fixed Charges	\$ 1,673,994 402,597 1,554,024 9,322 81,609 39,830 -7,500	<u>\$ 1,113,367</u>		
Other PUBLIC SERVICE/CONTINUING EDUCAT Salary and Wages Employee Benefits SURS Contractual Services General Materials and Supplies Travel and Meeting Expenses Fixed Charges Capital Outlay	TION \$ 446,255 57,828 464,055 34,000 93,409 4,887 151,965	<u>\$ 3,768,876</u>		
Other INSTITUTIONAL SUPPORT Salary and Wages Employee Benefits SURS Contractual Services General Materials and Supplies Travel and Meeting Expenses Fixed Charges Capital Outlay Other Provision for Contingency	- \$ 3,503,366 1,315,695 3,987,985 803,404 1,137,624 91,495 217,150 36,616 1,499,032 96,256	<u>\$ 1,252,399</u> \$ 12,688,623		
STUDENT GRANTS, WAIVERS AND SCH Other		\$ 1,133,566		
INTERFUND TRANSFERS	· ·	\$ 1,408,129		
GRAND TOTAL		\$ 48,461,793		

Fiscal Year 2021 Budgeted Expenditures

OPERATIONS AND MAINTENANCE FUND	Appropriations	Totals
Salary and Wages Employee Benefits SURS Contractual Services General Materials and Supplies Travel and Meeting Expenses Fixed Charges Utilities Capital Outlay Contingency	\$ 981,641 333,390 1,336,789 256,570 207,900 1,250 124,160 1,278,583 15,000 65,000	\$ 4,600,283
GRAND TOTAL		\$ 4,600,283



Four Year Comparative Data

Audited Revenues								
	Actual 2016 Actual 2017		Actual 2017	4	Actual 2018	Actual 2019		
OPERATING REVENUES BY SOURCE Local Government	\$	7,388,721	\$	7,910,562	\$	8,746,466	\$	8,436,783
State Government								
ICCB Credit Hour Grants	\$	1,263,864	\$	5,262,447	\$	4,060,344	\$	6,034,091
ICCB Equalization Grants	\$	1,382,884	\$	5,113,746	\$	4,679,320	\$	5,914,615
SURS	\$	5,781,672	\$	10,168,875	\$	15,227,551	\$	15,792,383
Other State Sources	\$	6,196,333	\$	7,098,542	\$	1,678,518	\$	282,893
Federal Government	\$	7,850	\$	7,850	\$	13,255		-
Student Tuition and Fees	\$	13,521,353	\$	15,371,437	\$	13,423,070	\$	13,074,201
Other Revenue	\$	4,695,558	\$	2,537,094	\$	1,729,282	\$	1,282,773
Total	\$	40,238,235	\$	53,470,553	\$	49,557,806	\$	50,817,739

Audited Expenditures

	Actual 2016		Actual 2017		Actual 2018		Actual 2019
OPERATING EXPENDITURES BY PROGRAM	\$ 17.419.2	о л ф	1/ 151 047	¢	14704000	ć	
Instruction	• • •			\$	14,724,328 303,045	4	1 1
Academic Support Student Services	\$ 1,455,2 \$ 2,384,4			\$ \$	303,045 1,845,208		,
	\$ 2,364,4 \$ 940,2			э \$		4	
Public Service/Continuing Education				э \$	795,749	4	
Operation and Maint. Of Plant				э \$	2,780,216		
Institutional Support	\$ 10,706,4	5I ⊅	7,905,872	Ф	6,665,802	1	5 8,450,391
Scholarships, Student Grants and	¢	- / f	2 50/ 010	¢	700 7/0		
Waivers	\$ 588,3			\$	788,769	9	,
SURS	\$ 5,781,6	72 \$	10,168,875	\$	15,227,551	4	5 15,792,383
INTERFUND TRANSFERS	\$ 1,528,6	60 \$	1,271,915	\$	1,237,846	0	5 1,267,924
Total	\$ 44,492,7	33\$	45,186,194	\$	44,368,514	4	6 46,792,547
	Actual 201	6	Actual 2017	A	Actual 2018		Actual 2019
OPERATING EXPENDITURES BY OBJECT							
Salary and Wages	\$ 17,521,0	62 \$	16,575,512	\$	16,970,062	9	5 17,631,626
Employee Benefits	\$ 9,572,3	70 \$	8,651,338	\$	4,412,646	9	3,982,576
SURS	\$ 5,781,6	72 \$	10,168,875	\$	15,227,551	9	5 15,792,383
Contractual Services	\$ 1,611,5	48 \$	1,479,527	\$	1,029,267	9	5 1,294,981
General Materials and Supplies	\$ 3,650,2	34 \$	1,542,453	\$	2,253,606	9	5 2,624,627
Travel and Meeting Expenses	\$ 161,6	13 \$	109,654	\$	152,697	9	225,709
Fixed Charges	\$ 538,7			\$	648,945	9	669,314
Utilities	\$ 1,126,8			\$	1,059,158	9	5 1,072,437
Capital Outlay	\$ 1,404,1	96 \$	23,424	\$	168,886	9	5 769,935
Other	\$ 1,007,4	62 \$	2,506,810	\$	788,769	9	5 1,461,035
Provision for Contingency	\$ 588,3	56 \$	1,022,486	\$	419,081		-
INTERFUND TRANSFERS	\$ 1,528,6	<u>60</u> \$	1,271,915	\$	1,237,846	9	5 1,267,924
Total	\$ 44,492,7	33\$	45,186,194	\$	44,368,514	4	6 46,792,547

Two Year Comparative Data

	Estimated Revenues								
	В	udget 2020	Est	timated 2020	В	udget 2021			
OPERATING REVENUES BY SOURCE Local Government	\$	9,013,374	\$	9,249,580	\$	8,570,088			
State Government									
ICCB Credit Hour Grants	\$	4,321,850	\$	4,321,850	\$	4,511,765			
ICCB Equalization Grants	\$	5,914,616	\$	5,914,616	\$	6,501,885			
SURS	\$	19,240,000	\$	19,240,000	\$	19,817,200			
Other State Sources	\$	1,154,557	\$	631,970	\$	1,154,556			
Federal Government	\$	14,296	\$	14,296	\$	14,296			
Student Tuition and Fees	\$	12,180,376	\$	13,159,121	\$	10,321,860			
Other Revenue	\$	2,030,130	\$	6,008,169	\$	2,170,426			
Total	\$	53,869,199	\$	58,539,602	\$	53,062,076			

Budgeted Expenditures

	В	udget 2020	Es	timated 2020	В	udget 2021
OPERATING EXPENDITURES BY PROGRAM Instruction Academic Support Student Services	\$ \$ \$	15,908,776 714,192 2,218,004	\$ \$ \$	14,612,837 892,393 839,406	\$ \$ \$	14,996,620 739,232 2,214,852
Public Service/Continuing Education		660,740	\$	665,107	\$	788,344
Operation and Maint. Of Plant	\$ \$	3,427,873	\$ \$	4,543,398	\$	3,263,494
Institutional Support	\$	11,556,420	\$	13,440,378	\$	8,700,639
Tech Refresh Scholarships, Student Grants and	\$	2,500,000	\$	2,500	Ŷ	-
Waivers	¢	1,235,066	\$	1,235,066	\$	1,133,566
SURS	\$ \$	19,240,000	\$	19,240,000	\$	19,817,200
201/2	Ψ	17,240,000	ψ	17,240,000	Φ	17,017,200
INTERFUND TRANSFERS	\$	1,408,128	\$	1,408,128	\$	1,408,129
Total	\$	58,869,199	\$	56,879,213	\$	53,062,076
	В	udget 2020	Es	timated 2020	В	udget 2021
OPERATING EXPENDITURES BY OBJECT						
Salary and Wages	\$	18,680,908	\$	19,492,242	\$	18,980,699
Employee Benefits	\$	4,393,919	\$	4,372,800	\$	4,393,919
SURS	\$	19,240,000	\$	19,240,000	\$	19,817,200
Contractual Services	\$	1,499,635	\$	1,446,773	\$	1,507,331
General Materials and Supplies	\$	3,005,852	\$	5,307,147	\$	1,977,266
Travel and Meeting Expenses	\$ \$ \$ \$	369,280	\$ \$ \$ \$	376,662	\$	262,383
Fixed Charges	\$	608,763	\$	655,311	\$	546,950
Utilities	\$	1,278,585	\$	1,237,350	\$	1,278,583
Capital Outlay		80,212	\$	1,082,954	\$	88,261
Other	\$	1,507,595	\$	759,000	\$	1,146,533
Scholarships, Student Grants and						
Waivers	\$	1,235,066	\$	1,235,066	\$	1,133,566
Tech Refresh		2,500,000	\$	2,500,000		-
Loan Payoff	\$ \$ \$	2,500,000	\$	2,500,000		-
Strategic Initiatives	\$	400,000	\$	400,000	\$	360,000
Provision for Contingency	\$	161,256	\$	427,161	\$	161,256
INTERFUND TRANSFERS	\$	1,408,128	\$	1,406,128	\$	1,408,129
Total	\$	58,869,199	\$	62,440,594	\$	53,062,076

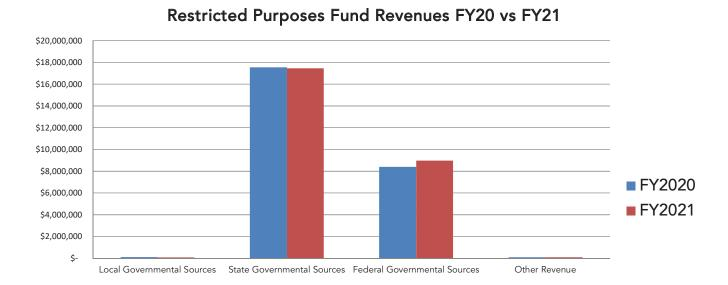
OPERATIONS AND MAINTENANCE FUND (Restricted)			Revenues		Totals
Local Government Current Taxes		\$	1,573,422	\$	1,573,422
State Government Other State Sources Transfers			-		<u> </u>
Total				\$	1,573,422
Fiscal Ye	ear 2021 Budgeted Exp	endit	ures		
OPERATIONS AND MAINTENANCE	FUND (Restricted)	Ар	propriations		Totals
Institutional Support Capital Outlay		\$	4,069,570	\$	4,069,570

BOND AND INTEREST FUND	(Restricted) Revenues To		(Restricted) Revenues		Totals
Local Government Current Taxes		\$	6,596,250	\$	6,596,250
Transfers				\$	163,000
Total				\$	6,759,250
		0			

Fiscal Year 2021 Budgeted Expenditures

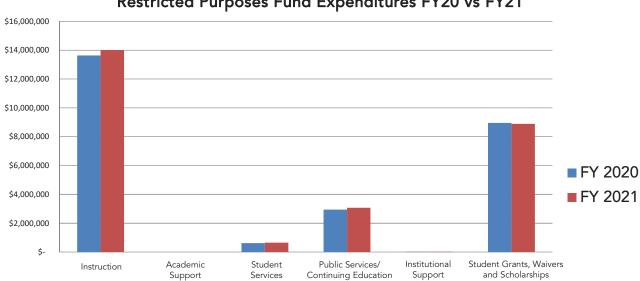
BOND AND INTEREST FUND (Restricted)	Appropriations		Appropriations		Appropriations To		Totals
Institutional Support Debt Principal Retirement Interest (on Bonds) Other	\$	6,340,000 416,250 3,000	\$	6,759,250			

RESTRICTED PURPOSES FUND	Revenues	Totals
Local Governmental Sources	\$ 86,214	\$ 86,214
State Governmental Sources ICCB Credit Hour Grant ICCB Adult Education Grants Department of Corrections Department of Juvenile Justice Illinois Student Assistance Commission LWIOA Other Illinois Governmental Sources	\$ 1,314,130 318,415 10,546,776 690,446 1,118,000 3,067,587 399,705	\$ 17,455,059
Federal Governmental Sources Department of Education	\$ 8,979,875	\$ 8,979,875
Other Sources GAST Other Revenue	14,000 85,000	\$ 99,000
GRAND TOTAL		\$ 26,620,148



Fiscal Year 2021 Budgeted Expenditures

RESTRICTED PURPOSES FUND	Appropriations	Totals
INSTRUCTIONAL		
Salary and Wages	\$ 7,832,142	
Employee Benefits	3,308,735	
Contractual Services	165,002	
General Materials and Supplies	1,500,673	
Travel and Meeting Expenses	208,855	
Fixed Charges	640,877	
Utilities	· -	
Capital Outlay	198,470	
Other	139,900	\$ 13,994,654
STUDENT SERVICES		
Salary and Wages	\$ 398,957	
Employee Benefits	137,282	
Contractual Services	49,685	
General Materials and Supplies	33,300	
Travel and Meeting Expenses	30,279	\$ 649,503
PUBLIC SERVICES/CONTINUING EDUCATION		
Salary and Wages	-	
Employee Benefits	-	
Contractual Services	2,738,255	
General Materials and Supplies	17,700	
Travel and Meeting Expenses	8,200	
Fixed Charges	38,000	
Utilities	6,000	
Other	259,432	\$ 3,067,587
INSTITUTIONAL SUPPORT		
Other	18,000	\$ 18,000
STUDENT GRANTS, WAIVERS AND SCHOLARSHIPS	¢ 0.000.404	¢ 0.000.404
Financial Aid	\$ 8,890,404	\$ 8,890,404
Total		¢ 04 400 140
I OLdi		\$ 26,620,148



Restricted Purposes Fund Expenditures FY20 vs FY21

Liability, Protection and Settlement Fund	Revenues	Totals
Local Government Sources Current Taxes	\$ 1,525,000	
		\$ 1,525,000

Fiscal Year 2021	1 Budgeted Expenditures	
------------------	-------------------------	--

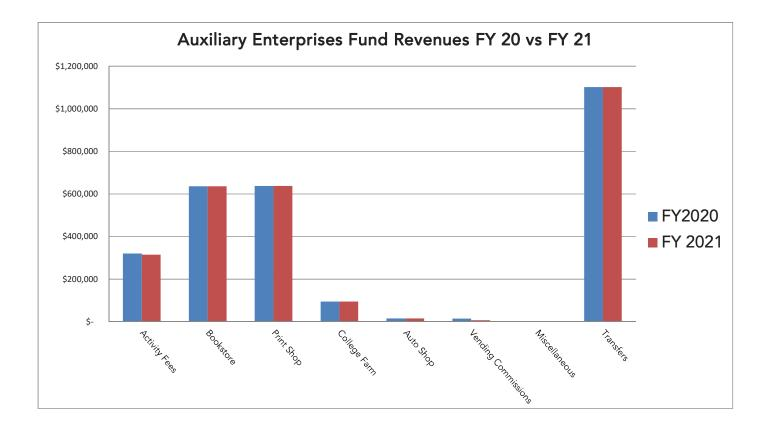
Liability, Protection and Se	ettlement Fund	Арр	propriations		Totals
Student Services Salary and Wages Employee Benefits		\$	93,634 21,258	\$	114,892
Operations and Maintenau Salary and Wages Employee Benefits General Materials a Travel and Meeting Utilities Other	nd Supplies	\$	538,032 141,023 40,100 5,000 2,000	\$	726,155
Institutional Support Salary and Wages Employee Benefits Contractual Services Fixed Charges Total Expenditures	s	\$	130,218 14,018 25,000 821,360	\$\$	<u>990,596</u> 1,831,643
				Ψ	1,001,040

Audit Fund	-	Rev	/enues	_	Totals
Local Current Taxes		\$	90,000		
				\$	90,000

Fiscal Year 2021 Budgeted Expenditures

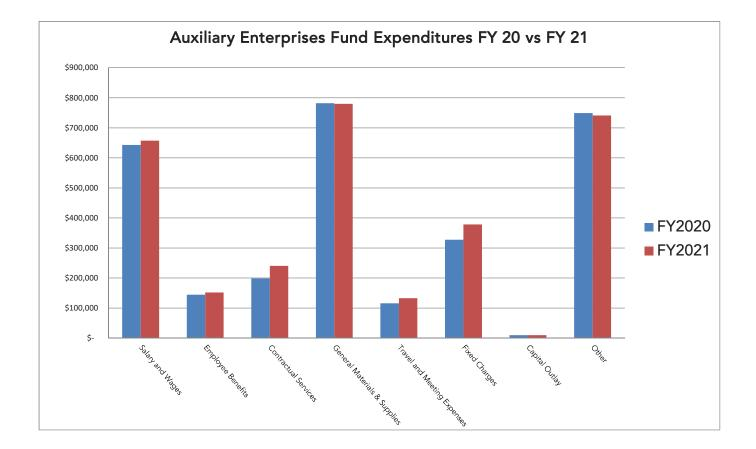
Audit Fund	Appropriations	Totals
Salary	\$ 40,488	
Contractual Services	46,000	
Employee Benefits	9,545	
General Materials and	Supplies 500	\$ 96,533

Auxiliary Enterprises Fund	Re	evenues	 Totals
Activity Fees	\$	315,000	\$ 315,000
Other Sources - Sales and Service Fee Bookstore Print Shop College Farm Auto Shop Vending Commissions		636,084 638,066 94,675 15,000 7,600	
Miscellaneous		-	\$ 1,391,425
Transfers			\$ 1,101,810
Total			\$ 2,808,235



Fiscal Year 2021 Budgeted Expenses

Auxiliary Enterprises Fund	Арр	ropriations	 Totals
Auxiliary Services Salary and Wages Employee Benefits Contractual Services General Materials and Supplies Travel and Meeting Expenses Fixed Charges Capital Outlay Other		657,397 151,929 240,405 779,554 132,711 378,650 10,000 741,220	\$ 3,091,866



Summary of Fiscal Year 2021 Budget by Fund

		General	al		Capit	Capital Projects	Prop	Proprietary Fund
	Edt	Education Fund	ЧО Ма	Operations & Maintenance Fund	Op Mai (Restr	Operations & Maintenance (Restricted) Fund	ш	Auxiliary Enterprises Fund
Beginning Balance	φ	18,805,359	φ	2,759,374	÷	5,194,056	φ	2,391,721
Budgeted Revenues		47,447,826		5,614,250		1,573,422		1,706,425
Budgeted Expenditures		47,053,664		4,600,283		4,069,570		3,091,866
Budgeted Transfers From (to) other funds		(1,408,129)		ı		ı		1,101,810
Budgeted Ending Balance	↔	\$ 17,791,392	\$	3,773,341	÷	2,697,908	÷	2,108,090

Special Revenue

	4	Restricted Purnoses Fund	Audit	Audit Fund	Liability and Set	Liability, Protection, and Settlement Fund	Bond	Bond and Interest Fund
Bedinning Balance	₩	88 693	₩	82 346	÷	63 913	¥	1 476 284
)	010/00)))	
puagerea revenues		20,02U,140		000,04		000,626,1		062,076,0
Budgeted Expenditures		26,620,148		96,533		1,831,643		6,759,250
Budgeted Transfers From (to) other funds		·		I		·		163,000
Budgeted Ending Balance	↔	88,693	\$	75,813	\$	(242,730)	\$	1,476,284
The Official Budrat which is accurately summarized in this document was approved by the Roard of Trustees on		instalv cummarized	in this doc	e sew triemin	noroved by	the Roard of Trust		

The Official Budget which is accurately summarized in this document was approved by the Board of Trustees on

Date

ATTEST:

Revenues
Budgeted
Year 2021
y of Fiscal
Summary

Lake Land College District No. 517 Said community college's current estimates of revenues anticipated for Fiscal Year 2021 are displayed below. These estimates are based on the best information presently available and may be revised before adoption of the Fiscal Year 2021 budget.

REVENUES BY SOURCE					Chief Fiscal Officer of Community College District #517	Community College D	istrict #517	
	Ger	General		Special Revenue			Capital Projects	Proprietary Fund
	Education Fund	Operations and Maintenance Fund	Restricted Purpose Fund	Audit Fund	Liability, Protection and Settlement Fund	Bond and Interest Fund	Operations and Maintenance Fund (Restricted)	Auxiliary Enterprises Fund
LOCAL GOVERNMENT Local Taxes Chargeback Revenue Other Local Revenue Corporate Personal Property Replacement Taxes	\$ 7,522,817 361,167	\$ 686,104	86,214	\$ 90,000	\$ 1,525,000	\$ 6,596,250	\$ 1,573,422	
STATE GOVERNMENT State University Retirement ICCB Grants Dept. of Corrections IL Student Assistance Commission Other State Government Sources	18,480,411 8,335,764 477,500 104,000	1,336,789 3,250,942	1,632,545 11,237,222 1,118,000 3,467,292					
FEDERAL GOVERNMENT Department of Education Department of Labor Department of Health and Human Services Other	14,296		8,979,875					
STUDENT TUITION AND FEES Tuition Student Fees Student Assessment Other Student Tuition and Fees	7,343,725 2,978,135 944,462							315,000
OTHER SOURCES Sales and Service Fees Facilities Revenue Investment Revenue Other Revenues	739,549 146,000	340,415	000'66					1,391,425
TOTAL FISCAL YEAR 2021 ANTICIPATED REVENUE	\$ 47,447,826	\$ 5,614,250	\$ 26,620,148	\$ 90,000	\$ 1,525,000	\$ 6,596,250	\$ 1,573,422	\$ 1,706,425

LEGAL NOTICE

COMMUNITY COLLEGE DISTRICT NO. 517

COUNTIES OF

Coles, Christian, Clark, Clay, Crawford Cumberland, Douglas, Edgar, Effingham, Fayette Jasper, Macon, Montgomery, Moultrie and Shelby and State of Illinois, Lake Land College, 5001 Lake Land Boulevard, Mattoon, Illinois

NOTICE OF PUBLIC HEARING

NOTICE IS HEREBY GIVEN by the Board of Trustees of Community College District No. 517, Counties of Coles, Christian, Clark, Clay, Crawford, Cumberland, Douglas, Edgar, Effingham, Fayette, Jasper, Macon, Montgomery, Moultrie and Shelby and the State of Illinois (known as Lake Land College), that the tentative budget for said Community College District for the fiscal year beginning July 1, 2020, and ending June 30, 2021, will be on file and conveniently available for public inspection on the College website (http://www.lakelandcollege.edu/), and the Police Department located in the Luther Student Center, 5001 Lake Land Boulevard, Mattoon, from and after 8:00 o'clock a.m. on the 14th day of July 2020.

NOTICE IS FURTHER HEREBY GIVEN that a public hearing on said budget will be held at 3:30 p.m. on the 13th day of August 2020 at Lake Land College in Webb Hall, Room 081, 5001 Lake Land Boulevard, Mattoon, IL, in Community College District No. 517.

Dated this 13th day of July 2020 by the Chairman of the Board of Trustees, Community College District No. 517, Counties of Coles, Christian, Clark, Clay, Crawford, Cumberland, Douglas, Edgar, Effingham, Fayette, Jasper, Macon, Montgomery, Moultrie and Shelby and the State of Illinois (known as Lake Land College).

Doris Reynolds Chairman, Board of Trustees

Board of Trustees Lake Land College

Resolution No. _____

Date _____

COMMUNITY COLLEGE DISTRICT NO. 517 COUNTIES OF

Coles, Christian, Clark, Clay, Crawford, Cumberland, Douglas, Edgar, Effingham, Fayette, Jasper, Macon, Montgomery, Moultrie, and Shelby, and State of Illinois, Lake Land College, 5001 Lake Land Boulevard, Mattoon, Illinois

ADOPTION OF 2020 - 2021 BUDGET

For fiscal year beginning July 1, 2020 and ending June 30, 2021.

WHEREAS, the Board of Community College District No. 517, Counties of Coles, Christian, Clark, Clay, Crawford, Cumberland, Douglas, Edgar, Effingham, Fayette, Jasper, Macon, Montgomery, Moultrie, and Shelby, and State of Illinois (Lake Land College), caused to be prepared in tentative form a budget, and the Secretary of the Board has made the same conveniently available to public inspection for at least thirty (30) days prior to final action thereon;

AND WHEREAS, a public hearing was held on such budget on the 13th day of August 2020, a notice of said hearing was given at least thirty (30) days prior thereto as required by law, and all other legal requirements have been complied with:

AND, THEREFORE, BE IT RESOLVED by the Board of said Community College District as follows:

Section 1: That the fiscal year of this Community College is fixed and declared to be July 1, 2020 and ending June 30, 2021.

Section 2: That the following budget containing an estimate of the amounts available in each fund as follows: Educational, Operations & Maintenance, Operations & Maintenance (Restricted), Bond and Interest, Auxiliary Enterprises, Restricted Purposes, Audit, and Liability, Protection, & Settlement, each separately, and of expenditures from each be and the same is hereby adopted as the budget of this Community College District for the said fiscal year:

Educational	\$ 48,461,793
Operations & Maintenance	4,600,283
Operations & Maintenance (Restricted)	4,069,570
Bond and Interest	6,759,250
Auxiliary Enterprises	3,091,866
Restricted Purposes	26,620,148
Audit	96,533
Liability, Protection, & Settlement	1,831,362
TOTAL	\$95,530,805

Approved:

Board Chairman

Board Secretary

County	2012	2013	2014	2015	2016	2017	2018
Christian	66,908,662	66,859,642	68,076,769	71,385,076	73,874,399	75,601,568	76,020,223
-	2.55%	-0.07%	1.82%	4.86%	3.49%	2.34%	0.55%
Clark	1/9,922,02/	183,366,164 1 91%	192,037,058 4 73%	203,587,126 6.01%	212,245,897 4 25%	223,151,243 5 14%	234,457,128 5.07%
Clay	13,268,396	14,073,835	14,847,312	15,772,840	16,620,111	17,950,175	19,843,526
	4.30%	6.07%	5.50%	6.23%	5.37%	8.00%	10.55%
Coles	639,571,953	645,188,186	654,199,196	667,196,717	689,025,490	699,606,957	695,705,833
	1.28%	0.88%	1.40%	1.99%	3.27%	1.54%	-0.56%
Crawford	17,594	18,460	19,045	21,193	23,391	25,807	28,468
	3.26%	4.92%	3.17%	11.28%	10.37%	10.33%	10.31%
Cumberland	126,683,900	129,666,833	128,649,172	137,345,150	149,015,412	157,210,209	161,130,005
	2.72%	2.35%	-0.78%	6.76%	8.50%	5.50%	2.49%
Douglas	64,712,246	69,380,167	73,644,709	76,383,196	80,188,187	84,754,115	86,757,450
	0.30%	7.21%	6.15%	3.72%	4.98%	5.69%	2.36%
Edgar	200,445,509	204,750,073	211,950,082	227,112,066	275,481,592	242,869,285	252,543,925
	0.60%	2.15%	3.52%	7.15%	21.30%	-11.84%	3.98%
Effingham	600,024,784	610,339,424	627,555,718	653,168,551	680,629,852	798,646,134	745,640,572
	2.37%	1.72%	2.82%	4.08%	4.20%	17.34%	-6.64%
Fayette	95,413,119	101,014,645	103,605,411	108,563,794	108,067,878	118,301,592	125,062,242
	6.49%	5.87%	2.56%	4.79%	-0.46%	9.47%	5.71%
Jasper	12,469,721	12,702,340	14,055,017	14,622,564	15,977,464	17,371,584	19,693,015
	6.83%	1.87%	10.65%	4.04%	9.27%	8.73%	13.36%
Macon	3,514,508	3,807,527	4,090,896	4,129,395	4,356,677	3,827,309	4,131,006
	6.20%	8.34%	7.44%	0.94%	5.50%	-12.15%	7.94%
Montgomery	2,192,802	2,277,515	2,388,159	2,434,363	2,619,177	2,853,277	3,112,266
	4.95%	3.86%	4.86%	1.93%	7.59%	8.94%	9.08%
Moultrie	210,245,070	223,080,959	230,465,860	237,667,073	245,450,191	249,685,884	256,425,969
	3.53%	6.11%	3.31%	3.12%	3.27%	1.73%	2.70%
Shelby	282,334,080	280,354,327	290,042,378	301,029,191	372,552,244	326,526,205	345,260,619
	2.47%	-0.70%	3.46%	3.79%	23.76%	-12.35%	5.74%
	2,497,724,371	2,546,880,097	2,615,626,782	2,720,418,295	2,926,127,962	3,018,381,344	3,025,812,247
Increase %	2.07%	1.97%	2.70%	4.01%	7.56%	3.15%	0.25%

* Amount by County contains only the portion of the county that is in the Lake Land College District.

TOTAL EQUALIZED ASSESSED VALUATION

LAKE LAND COLLEGE

5001 Lake Land Blvd. Mattoon, IL 61938 217-234-5253 • lakelandcollege.edu